## Graphs

Chapter 13
Updated Feb 2009




Figure 13.1
Conference Board Index of Leading Indicators, Log Scale,
Recessions Shaded

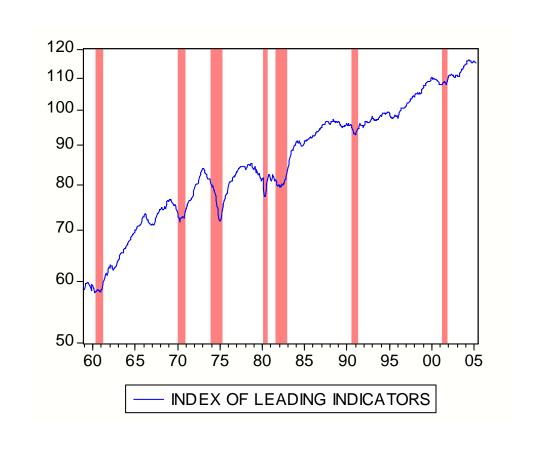


Figure 13.2
Index of Leading Indicators with Recessions and First Year of Expansion Omitted, Ends of Expansions Shaded

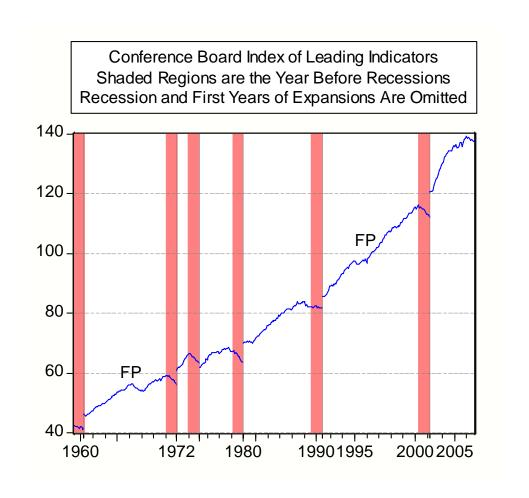


Figure 13.3
Predicted Probabilities of Imminent Recessions Based on
Overall Index

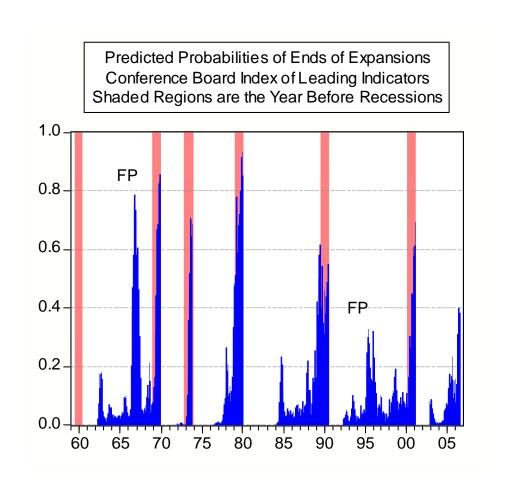


Figure 13.4
Predictive Probabilities of Imminent Recessions Based on Interest Rate Spread

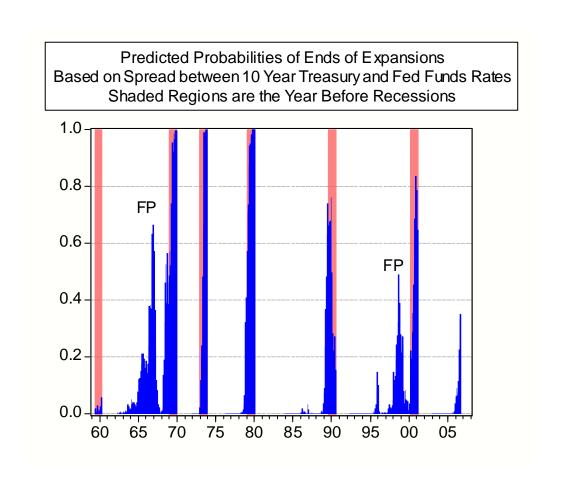


Figure 13.5
Predicted Probabilities of Imminent Recessions Based on Three Best Indicators

